

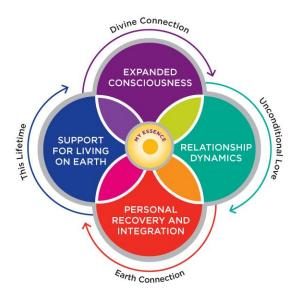
# N.E.A.R.-H.E.L.P.

Near-Death Experience After-Effects Recovery
Holistic Empowerment Learning Plan
NEAR-HELP.com

# NEAR-HELP After-Effects Recovery Support, Care and HELP Model

**Global Healing Alliance Website** 

### N.E.A.R.-H.E.L.P. NEAR-HELP.com



Near-Death Experience After-Effects Recovery Support, Care, HELP

#### H.E.L.P.

### Holistic Empowerment Learning Plan

Interactive Dynamics

- Personal Recovery and Integration
  Physical, Emotional, Mental, Spiritual
- Relationship Dynamics
  Spouse/Partner, Children, Birth Family,
  Work Colleagues, Community, Culture
- Expanded Consciousness
  Higher Sense Perception, Multiple
  Locations, Gestalt and Time Awareness
- Support for Living on Earth My Journey, Mission, Calling
- My Essence Divine Radiance
- Potential Barriers
  - Relationship Conflict
  - Religious Beliefs
  - Lack of Boundaries
  - Energetic Misalignment Fear
  - Interfering Energies
  - Fragmented Energies
  - Spirit Attachment
  - Not Fully in the Body
- Conflicting Values
- Shunning by OthersOverwhelm
- Overwheim
- Addiction
- Anger
- Trauma

#### NEAR-HELP.com

info@near-help.com

Mary Jo Bulbrook Yvonne Sneede 919-923-2409 919-961-3270

© 2017 Yvonne Sneeden, Mary Jo Bulbrook, Roy Hill. All rights reserved.

## **Global Healing Alliance**

bulbrookgha@gmail.com

# NEAR-HELP Core Curriculum Options NEAR-HELP Core One Year Certificate Training Program Certificates Given for Contact Hours for Each Training Session

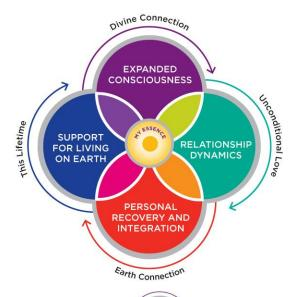


Core Pre-Training Program 3 Contact Hours	Mary Jo Bulbrook Program Coordinator	Program Overview, Web Site Description Goals & Training Modules
Application Fee Non- Refundable	\$45 Includes Interview & Goal Setting Plan of Action for Support, Care & HELP	Program Mentors
Core Training Modules Overview of Core Training Modules 1 hour	Module # 1 Experiencers Stories: Journey, Lessons & Expanded Abilities	Yvonne Sneeden, (*NDE'r) and / or Dr MJ Bulbrook
Three Modules 1 hour each = 3 Contact Hours	Module #2 Research Findings: Interviewing Experiencers	Dr. Roy Hill, NDE Researcher, Psychologist and or Dr. Bulbrook
All Required	Module #3 Education & Training: Faculty, Instructors & Team Members	
Mentorship with Core Team 3 hours Required	Three Training Models: Near-Help Core Certificate Training	Dr. Mary Jo Bulbrook (**STE"r), Nurse, Family Therapist, Psychotherapist, NEAR HELP
	Energy Therapies After-Effects NDE– RAH ET Clinician, Practitioner or Specialist)	Program Director & Coordinator
	Akamai University Certificate Program Integrative Health AFTER-EFFECTS NDE-RAH	
Core Mentorship Contact Minimum 12 hrs. / 1 hr. per month	Core Team Mentors Yvonne Sneeden Dr. Mary Jo Bulbrook Dr. Roy Hill	Putting the Model in Action Interview each Participant Individualized Study Plan Evaluate Previous Training
Faculty Training Modules You can choose more than one	Transform Your Life: Clearing the Self, Healing Wounds, Changing Limiting Beliefs, Healing Relationships, Changing Family Patterns	Dr. MJ Bulbrook**
Document at least 75 – 120 contact hours of training (some are new to the work) and include a letter of support from the faculty documenting your expertise	A Spiritual Christian Journey to Healing Psychological Approaches: Finding Support Changing One's Life Crisis of Meaning Adjusting to the World – Disconnect	Yvonne Sneeden* Dr. Roy Hill
Apply previous documented training	Return to the Physical Body The Fragaria Method – The Happy Strawberry	Sabine van den Bulk*

#### Near-Help Training Overview September 2019 - 2021

	Releasing Distress & Discovering Your Mission	Carolyn Matthews*
Instructors	NDE Reintegration: Hypnotherapy and	Jennifer Catlin* &
NEAR-HELP Core Module	Coaching	Nora Yolles-Young
Options		
	Bridging Heaven & Earth	Sandy Briggs*
12 hours core	Messages From Beyond	Tamara Richardson*
Additional		
36 hours from one or more of the individuals	Return to Joy – Overcoming Tragedy	Jeffrey Olson* & Jeff O'Driscoll
	Gifts of Life: Key Master	Peter Anthony*
Can count train taken else	Taking Care of Self	Ellen Dyre*
where with these faculty	Shared Death, Family Caretaking	Teresa Robinette**
Cost for this training is	Feeling All Alone, My New Life	Joseph Lankoande*
optional and defined by the instructor or	Voyage of Purpose	David Bennett*
organization	Caring Model for Health Care Professionals	Jean Watson**
	Never Letting Go – Healing Grief with Help from the Other Side	Mark Anthony**
12 - 25 Contact Hours	Attendance at Conferences & Other Training on the Subject – Approved by Mentors	Training Approved by Mentors
Cost for NEAR HELP Pre-&	\$2100 for the Core Training with 1 Year	Program Co-Developers Evaluate
Post Core & Self-Care	Mentorship, Pre and Post Core Training, Self-	Students Completion of
Training	Care Training & Program Advisement &	Training***
	Verification of Credential	

## N.E.A.R.-H.E.L.P. **NEAR-HELP.com**



## **NEAR-Help Certificate Program After-Effects Recovery**

**Support, Care and HELP Model** 

Steps in the Journey

# Opening & Stabilizing the Heart Unconditional Love Healthy Boundaries Assessment of Holistic Needs & Wishes Helpful Talk **Evaluating Options Exploring Your Path** Divine Guidance **Empowerment**



Near-Death Experience After-Effects Recovery Holistic Empowerment Learning Plan

**NEAR-HELP.com** 

3 | Page

Visit our web site Global Healing Alliance / Email bulbrookgha@gmail.com

Welcome 'Home' Where Your Voice is Heard and Your Experience Understood

# CHOOSE YOUR JOURNEY AND BE EMPOWERED BY YOUR **NEAR-DEATH EXPERIENCE**



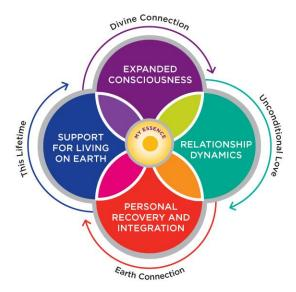






You had a near death experience recently or years ago and you feel misunderstood and isolated? We can help you integrate your experience into your life, share with family and friends, and develop general life goals knowing the benefits and challenges of such dramatic life changes.

## N.E.A.R.-H.E.L.P. NEAR-HELP.com



Near-Death Experience After-Effects Recovery Support, Care, HELP

#### H.E.L.P.

Holistic Empowerment Learning Plan Interactive Dynamics

- Personal Recovery and Integration
- Physical, Emotional, Mental, Spiritual Relationship Dynamics
- Spouse/Partner, Children, Birth Family, Work Colleagues, Community, Culture
- **Expanded Consciousness** Higher Sense Perception, Multiple Locations, Gestalt and Time Awareness
- Support for Living on Earth My Journey, Mission, Calling
- My Essence Divine Radiance
- **Potential Barriers** 
  - Relationship Conflict Religious Beliefs
  - Lack of Boundaries

  - Energetic Misalignment Fear Interfering Energies

  - · Fragmented Energies
  - Spirit Attachment · Not Fully in the Body
- Conflicting Values
- · Shunning by Others
- Overwhelm
- Addiction
- Anger • Trauma

#### NEAR-HELP.com

info@near-help.com

Mary Jo Bulbrook 919-923-2409

Yvonne Sneeden 919-961-3270